



# THE WORLD's SMALLEST Fan-less 16W Low Ku-Band BUC

### **Features:**

- ♦ Hyper-Light Package Design Only 3.1lbs (1.4kg)
- ♦ Extreme Stability, Reliability and Performance
- ♦ Built-in HPA Overdrive Circuit Protection
- ♦ Built-in Optimized Linearization
- ♦ Built-in Receive Band Reject Filter
- Built-in Anti Vibration Technology
- Built-in DC Input Noise Suppression Filter
- ♦ Extreme GaN Linearity and Efficiency
- ♦ Exceeds ALL IESS-308/309 Phase Noise Standards
- ♦ Triple protection sealed waveguide output
- ♦ Fan-less Design
- Fully Assembled and Rigorously Tested in the USA
- ♦ 3 Year Warranty



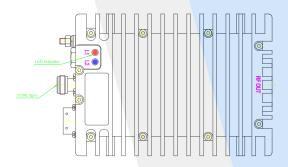
Request A Quote

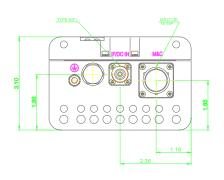
## **Design Overview:**

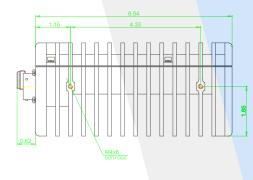
The "FANLESS BRICK" series Low Ku-Band (12.75 - 13.25GHz) BUCs are the next generation of the World's Smallest feed-horn & boom-arm mountable fan-less BUCs in the industry, weighing-in only at 3.1lbs (1.4kg) and handling output power of 16W PSAT (min) at the Low Ku-Band frequencies. We've picked the best of both worlds as we implemented the most mature, proven efficient and reliable GaAs + GaN High Power Amplifiers with internal overdrive protection. We've chosen an absolute and "No Corner Cutting" concept in our design. Its weatherproof and robust Hyper-Light package is constructed with the most advanced mechanical precision engineering in mind. We've taken absolutely no compromises during each of the design stages using only the toughest aerospace grade aluminum based metal with the most efficient heat disposal properties. Each unit is vigorously tested at our California facility according to our ATP (acceptance testing procedure).

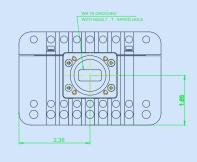
TECHNICAL SPECIFICATIONS	
Operating RF Frequency	12.75 - 13.25 GHz
Operating IF frequency	950 to 1450 MHz
Local Oscillator	11.80 GHz
Rated Output Power   Linear Power SR @ -30dBc	16W 42dBm PSAT (min)   13W 41dBm PLIN (min)
IF Connector	N-type (50 Oh <mark>m)   F-type (75 Ohm)</mark>
Prime Power via IF or MS Connector (optional)	+ 16 - 55 VDC 100 <mark>W PSAT &amp; 80W @ P-LINE</mark> AR
10MHz External Ref. (Internal High Stability Optional)	10MHz Reference Level: 0dBm +/- 5dBm
Output Interface	WR75 Grooved
Gain (Temperature Compensated)	64 <mark>dB(min) 68 dB</mark> (typ.)
TX Gain variation 50MHz	± 0.5 dB
TX Gain variation 500MHz	± 1.5 dB
Waveguide Built-in Receive Reject Filter	Suppression by +70dB
Stealth operation mode (optional)	LED Shut-Off
TX Gain Flatness	± 0.75 dB max. over 40 MHz
IMD3 (two tones) 3dB off rated Power	-25 dBc max. 2 signal 5MHz apart at P-LINEAR
In-Band/Out-band Spurious	-60dBc max.
Input VSWR	1.5:1
Output VSWR	1.3:1
Spectral Regrowth Linearized at PLINEAR  (QPSK at 1.5x and OQPSK at 1.0x symbol rate off- set with 2dB back-off from rated power)	-30 dBc
Group Delay	Ripple 1 nsec point to point max.
AM/PM Conversion	1.0°/dB max. at 3 dB output backoff
Noise Power Density (TX)	-85dBm/Hz
Noise Power Density (RX)	-155dBm/Hz (10.95 - 12.75 GHz)
Phase Noise (Up Converter)   (Ext. Ref.)	-55 dBc/Hz @ 10 Hz   -115dBc/Hz -65 dBc/Hz @ 100 Hz   -135dBc/Hz -75 dBc/Hz @ 1 kHz   - 150dBc/Hz -85 dBc/Hz @ 10 kHz   -155dBc/Hz -95 dBc/Hz @ 100 kHz   -160dBc/Hz
Monitor & Control (Optional) with ALC	Ethernet Web Page Based, RS232/485 (opt.)
Environmental MIL-STD Vibration MIL-STD	Compliant with MIL-STD810E MIL-STD810F, Method 514.5 C-2 Transport
Operating Temperature Range	- 40° C to + 60°C
Storage Temperature Range	- 60°C to + 85°C
Humidity	100% Condensing, IP67 Rated
Shock	20 g peak, 11 msec, 1/2 sine
Altitude	21,500ft, 6,500m
Dimensions	6.54" x 4.72" x 3.10" (166x120x79 mm) Not including connectors
Weight	3.1lbs (1.4kg )

### **MECHANICAL DRAWING**









**Example: AFKL16NE** 

### PART NUMBERING SYSTEM

AF - "FAN-LESS BRICK" MODEL SERIES

KU - Universal Ku-Band 13.75 - 14.50 GHz

KS - Standard Ku-Band 14.0 - 14.50 GHz

**KL** - Low Ku-Band 12.75 - 13.25 GHz

16 | 20 Rated Power in Watts

N - 50 Ohm IF Input Connector Type | F - 75 Ohm IF Input Connector Type

**D** - DC Input via MS Connector (Automatically Included with M&C Option)

M - M&C Option - RS232/485

© 2015 Amkom Design Group Inc.. All rights reserved. All Amkom Design Group Inc. logos and trademarks are the property of their respective owners. Specifications are subject to change without notice. Although every effort has been made to verify the accuracy of the information contained in this document, Amkom Design Group Inc., its officers, employees, and agents disclaim all liability (except for any liability which by law cannot be excluded), for any error, inaccuracy in, or omission from the information contained in this document or any loss or damage suffered by any person directly or indirectly through relying on this information.