

GaAs + GaN Technology

THE WORLD's SMALLEST OUTDOOR 50W Ku-Band BUC +70C Operation

Features:

- ♦ Hyper-Light Package Design Only 3.5lbs (1.6kg)
- ♦ Extreme Stability, Reliability and Performance
- ♦ Built-in HPA Overdrive Circuit Protection
- ♦ Built-in Optimized Linearization
- ♦ Built-in Ultra Receive Band Reject Filter
- ♦ Built-in Anti Vibration Technology
- Built-in DC Input Noise Suppression Filter
- ♦ Extreme GaN Linearity and Efficiency
- ♦ Exceeds ALL IESS-308/309 Phase Noise Standards
- ◆ Triple protection sealed waveguide output
- ♦ Field Replaceable IP68 Rated Extra Long Life Fans
- ♦ Fully Assembled, and Rigorously Tested in the USA
- ♦ 3 Year Warranty



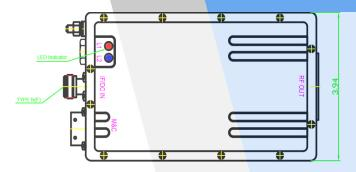
Request A Quote

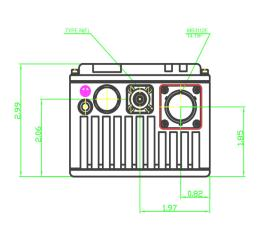
Design Overview:

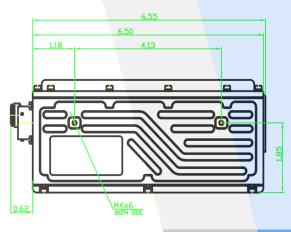
The "MINI BRICK" series Extended (13.75 - 14.5GHz) Ku-Band BUCs are the next generation of the World's Smallest feed-horn & boom-arm mountable BUCs in the industry, weighing-in only at 3.5lbs (1.6kg) and handling output power of 50W (min) at the Extended Ku-Band frequencies. We've picked the best of both worlds as we implemented the most mature, proven efficient and reliable GaAs + GaN High Power Amplifiers with internal overdrive protection. We've chosen an absolute and "No Corner Cutting" concept in our design. Its weatherproof and robust Hyper-Light package is constructed with the most advanced mechanical precision engineering in mind. We've taken absolutely no compromises during each of the design stages using only the toughest aerospace grade aluminum based metal with the most efficient heat disposal properties. Each unit is vigorously tested at our California facility according to our ATP (acceptance testing procedure).

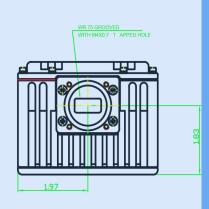
| TECHNICAL SPECIFICATIONS | |
|---|--|
| Operating RF Frequency | 13.75 - 14.50 GHz |
| Operating IF frequency | 950 to 1 <mark>700 MHz</mark> |
| Local Oscillator | 12.80 GHz |
| Rated Output Power Linear Power SR @ -26dBc | 50W 47 dBm PSAT (min) 40W 46 dBm PLIN (min) |
| IF Connector | N-type (50 Ohm) F-type (75 Ohm) |
| Prime Power via MS Connector | + 22 - 55 VDC 23 <mark>5W PSAT & 1</mark> 80W @ P-LIN |
| 10MHz External Ref. (Internal High Stability Optional) | 10MHz Reference Level: 0dBm +/- 5dBm |
| Output Interface | WR75 Sealed & Grooved |
| Gain (Temperature Compensated) | 66 dB(min.) 72 dB (typ) |
| TX Gain variation 50MHz | ± 0.5 dB |
| TX Gain variation 500MHz | ± 1.5 dB |
| Built-in Receive Reject Filter | Suppression by +30 dB (min.) +50dB (Optional) |
| Stealth Linear operation mode (optional) | LED Shut-Off Silenced fans |
| TX Gain Flatness | ± 0.75 dB max. over 40 MHz |
| IMD3 (two tones) 3dB off Rated Power | -25 dBc max. 2 signal 5MHz apart at P-LINEAR |
| In-Band/Out-band Spurious | -60dBc max. |
| Input VSWR | 1.5:1 |
| Output VSWR | 1.3:1 |
| Spectral Regrowth Linearized at PLINEAR (QPSK at 1.5x and OQPSK at 1.0x symbol rate off- set with 2dB back-off from rated power) | -30 dBc |
| Group Delay | Ripple 1 nsec point to point max. |
| AM/PM Conversion | 1.0°/dB max. at 3 dB output backoff |
| Noise Power Density (TX) | -85dBm/Hz |
| Noise Power Density (RX) | -155dBm/Hz (10.95 - 12.75 GHz) |
| Phase Noise (Up Converter) (Ext. Ref.) | -55 dBc/Hz @ 10 Hz -115dBc/Hz -65 dBc/Hz @ 100 Hz -135dBc/Hz -75 dBc/Hz @ 1 kHz - 150dBc/Hz -85 dBc/Hz @ 10 kHz -155dBc/Hz -95 dBc/Hz @ 100 kHz -160dBc/Hz |
| Monitor & Control | RS232/485 + Ethernet |
| Environmental MIL-STD Vibration MIL-STD | Compliant with MIL-STD810E MIL-STD810F, Method 514.5 C-2 Transport |
| Operating Temperature Range | - 40° C to + 70°C |
| Storage Temperature Range | - 60°C to + 85°C |
| Fan Rating / Field Replaceable | IP 68, Field Interchangeable |
| Humidity | 100% Condensing, IP67 Rated |
| Shock | 20 g peak, 11 msec, 1/2 sine |
| Altitude | 21,500ft, 6,500m |
| Dimensions | 6.55" x 3.94" x 3" (166x100x76.2 mm) Not including connectors |
| Weight | 3.5lbs (1.6kg) |

MECHANICAL DRAWING









PART NUMBERING SYSTEM

AL - "L BRICK" MODEL SERIES

KU - Universal Ku-Band 13.75 - 14.50 GHz

KS - Standard Ku-Band 14.0 - 14.50 GHz

KL - Low Ku-Band 12.75 - 13.25 GHz

40 | 50 | 60 - Rated Power in Watts

N - 50 Ohm IF Input Connector Type | F - 75 Ohm IF Input Connector Type

M - M&C Option - RS232/485 + Ethernet

E - Ethernet Only

R - 10 MHz Ref. Auto Sense | Internal Reference

C - Custom option availability

Example: ALKU50NMR

© 2015 Amkom Design Group Inc.. All rights reserved. All Amkom Design Group Inc. logos and trademarks are the property of their respective owners. Specifications are subject to change without notice. Although every effort has been made to verify the accuracy of the information contained in this document, Amkom Design Group Inc., its officers, employees, and agents disclaim all liability (except for any liability which by law cannot be excluded), for any error, inaccuracy in, or omission from the information contained in this document or any loss or damage suffered by any person directly or indirectly through relying on this information.